
Find some peace with our classroom mandala

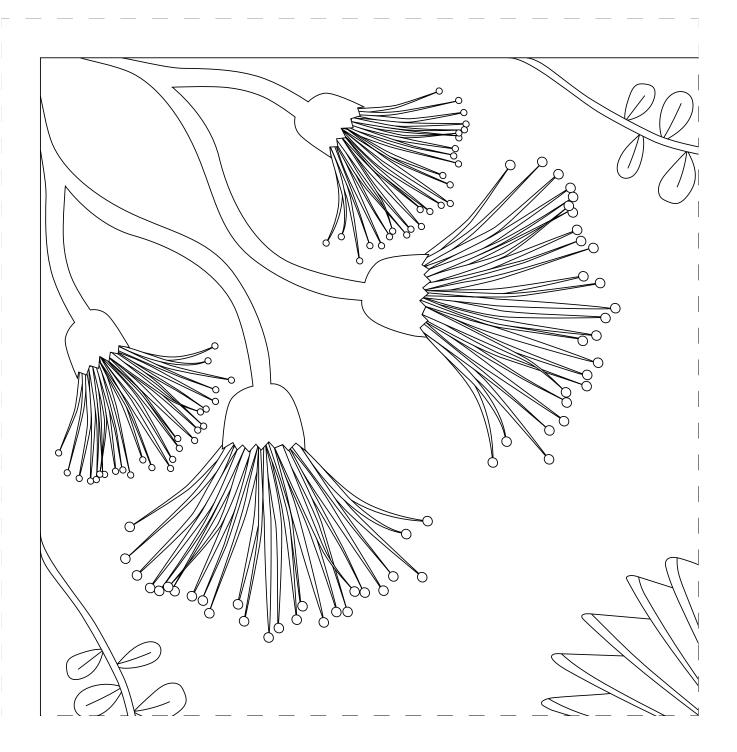
Here's our super mandala – all you need to do is print off each of the 25 pages, ask tamariki to colour it in, and voilà.... fit the pieces together to create a wall display.






Colour in your section, once you're done, cut out the square along the dotted line.

Then piece the mandala together with your classmates!




Colour in your section, once you're done, cut out the square along the dotted line.

Then piece the mandala together with your classmates!



Colour in your section, once you're done, cut out the square along the dotted line.

Then piece the mandala together with your classmates!




Colour in your section, once you're done, cut out the square along the dotted line.

Then piece the mandala together with your classmates!



Colour in your section, once you're done, cut out the square along the dotted line.

Then piece the mandala together with your classmates!



Colour in your section, once you're done, cut out the square along the dotted line.

Then piece the mandala together with your classmates!




Colour in your section, once you're done, cut out the square along the dotted line.

Then piece the mandala together with your classmates!



Colour in your section, once you're done, cut out the square along the dotted line.

Then piece the mandala together with your classmates!



Colour in your section, once you're done, cut out the square along the dotted line.

Then piece the mandala together with your classmates!



Colour in your section, once you're done, cut out the square along the dotted line.

Then piece the mandala together with your classmates!




Colour in your section, once you're done, cut out the square along the dotted line.

Then piece the mandala together with your classmates!




Colour in your section, once you're done, cut out the square along the dotted line.

Then piece the mandala together with your classmates!




Colour in your section, once you're done, cut out the square along the dotted line.

Then piece the mandala together with your classmates!



Colour in your section, once you're done, cut out the square along the dotted line.

Then piece the mandala together with your classmates!



Colour in your section, once you're done, cut out the square along the dotted line.

Then piece the mandala together with your classmates!



Colour in your section, once you're done, cut out the square along the dotted line.

Then piece the mandala together with your classmates!



Colour in your section, once you're done, cut out the square along the dotted line.

Then piece the mandala together with your classmates!



Colour in your section, once you're done, cut out the square along the dotted line.

Then piece the mandala together with your classmates!



Colour in your section, once you're done, cut out the square along the dotted line.

Then piece the mandala together with your classmates!




Colour in your section, once you're done, cut out the square along the dotted line.

Then piece the mandala together with your classmates!




Colour in your section, once you're done, cut out the square along the dotted line.

Then piece the mandala together with your classmates!




Colour in your section, once you're done, cut out the square along the dotted line.

Then piece the mandala together with your classmates!




Colour in your section, once you're done, cut out the square along the dotted line.

Then piece the mandala together with your classmates!



Colour in your section, once you're done, cut out the square along the dotted line.

Then piece the mandala together with your classmates!



Colour in your section, once you're done, cut out the square along the dotted line.

Then piece the mandala together with your classmates!

